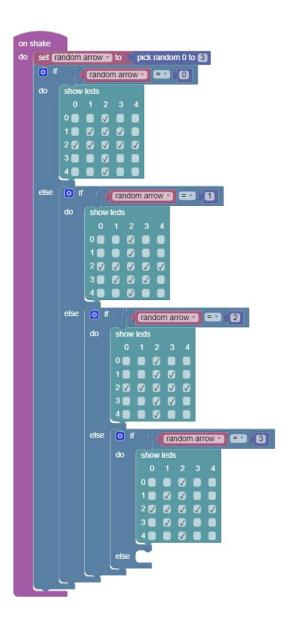
# spinner challenges

#### Before we get started

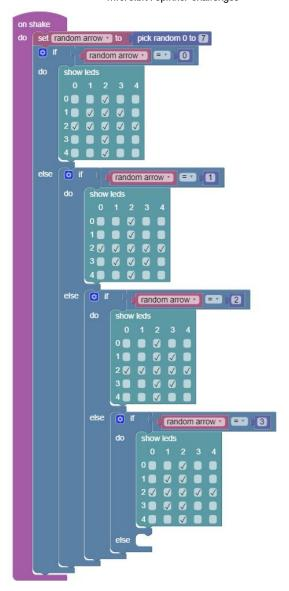
Complete the following guided tutorial

(https://www.microbit.co.uk/blocks/lessons/spinner/activity), your code should look like this:



#### **Challenge 1**

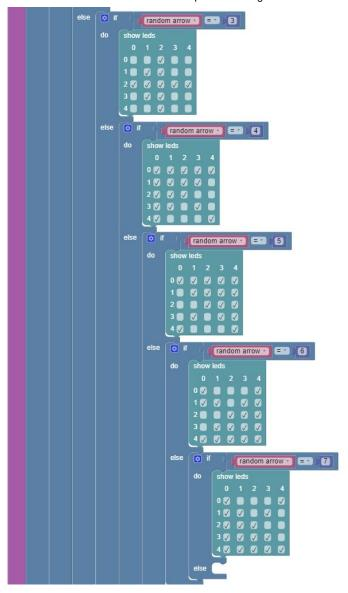
Modify the random number generator so that it can include new arrows we will create in the next challenge.



 Do not run the code yet because it will not work until you have conditions for every random number.

## **Challenge 2**

Let's add four more arrows that point diagonally.



• Run your code to see if it works as expected

### **Challenge 3**

Add some other arrows if there are more than 8 players.

© Copyright 2015 BBC micro:bit